



Part of Skills and Employability Team



Kent Supported Employment

Who we are and how we can help - You!

www.kent.gov.uk/jobs/helping-disabled-people-into-work

?

What is it?

Hello, we're Kent Supported Employment. We help people who have a disability to gain and keep a job.

2	
	2

Who is it for?

It's for anyone who has a disability, you'll need to have a referral from your care manager. If you don't have a case worker contact us and we'll see if we can help.


What can it do for me?



We work with you to help you find and keep a job. This could be to help you:

- write a great CV
- apply for a job
- help you decide on a career
- prepare for an interview
- talk to employers
- support with travelling to work
- support in work
- advice on benefits

How does it work?




Once we've had a referral we'll be in touch. One of our experienced Employment Support Officers will talk to you about what you need and how we can help you achieve it.

They'll be with you throughout the process to guide and help you into work and support you when you're in post.



What it did for me!

KSE have been helping people into voluntary work, work experience and paid employment since 1991. Over the years we have helped 100s of people to find and keep employment. People like Gemma and Luke.



Gemma

"I met Sophie from KSE and she helped me to get work experience with Sainsbury's and this went onto paid employment where I work in the café as a General Assistant and have done for four years now. KSE has helped me to keep my job which I love."



Luke

"KSE helped me gain independence and confidence and gave me hope as I never thought I would get a job, I had been trying for 4 years before KSE supported me, so they were brilliant. I had been searching and applying for work but after support from KSE for only a couple of months I secured a paid job for 24hrs a week. My job has opened up so many other doors as I have since moved in with my girlfriend and become much more independent and confident."

Meet a team member - Gary Darby, Employment Support Officer



"We empower the client to overcome their barriers, focus on things they can do, not what they can't do and move forward by providing just the right level of professional support and guidance. It's rewarding to see someone's confidence and self-belief grow when they have achieved their goals. I am a professionally qualified practioner and have over ten years' experience supporting disabled and disadvantaged people into employment or training."



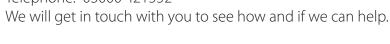
How do I get it?

Interested? Ask your care manager.

If you don't have one and you think you would benefit from this service contact us to see if we can help.



You can fill a form in on the internet at: www.kent.gov.uk/jobs/helping-disabled-people-into-work Email: kentsupportedemployment@kent.gov.uk or Telephone: 03000 421552





Kent Supported Employment (KSE) aims to enhance, inspire and empower disabled and disadvantaged individuals into sustainable employment and training. KSE provides a unique tailored end to end service, to enable people to be self-sufficient within the work place. We promote to employers the benefits of employing a diverse and inclusive work force."